Sonoma Creek Enhancement Project

Improving Ecological Conditions in a Centennial Marsh














Project Site Location: San Pablo Bay National Wildlife Refuge



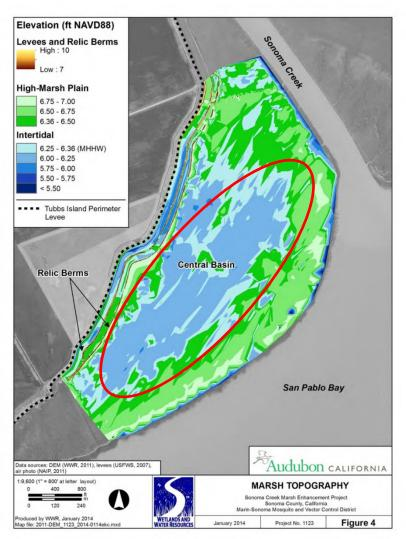


Development of the Sonoma Creek Centennial Marsh



Central Basin







Central Basin Conditions



Relict Berm Area Conditions



Sonoma Creek Enhancement Project – Channel Design





Phase 1: Channels & Immediate Results



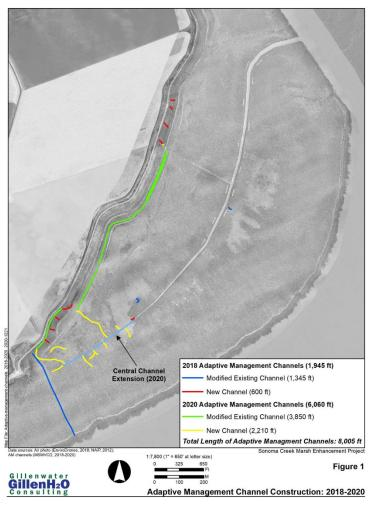
Phase 1: Adaptive Management – Hand Ditching



Phase 2: Adaptive Management - Excavation



Phase 2: Adaptive Management Rotary Ditching and Blocking







Thank you!



















